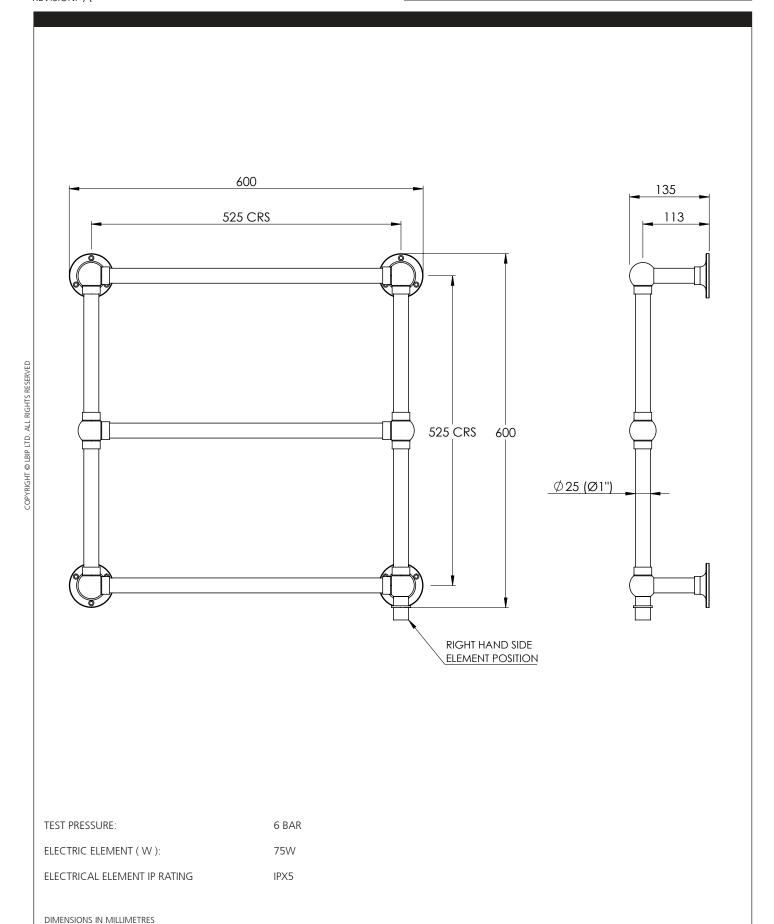


DIMENSIONAL DATA SHEET

DATE: 25/09/20 REVISION: A

LB3208SE

CLASSIC 3 BAR WALL MOUNTED TOWEL WARMER - SEALED ELECTRIC





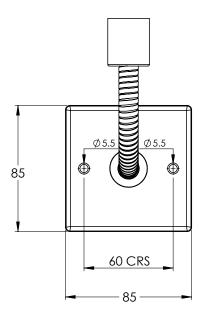
LB3208SE

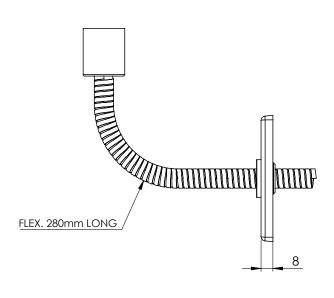
ELECTRIC KIT

DIMENSIONAL DATA SHEET

COPYRIGHT @ LBIP LTD. ALL RIGHTS RESERVED

DATE: 25/09/20 REVISION: A





THIS LEFROY BROOKS RAIL IS SUITABLE FOR CLOSED CIRCUITS ONLY.

DIMENSIONS IN MILLIMETRES